

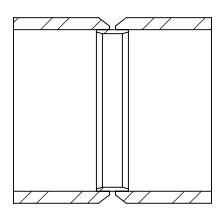
Phone: 1-800-678-0814 \ 1-503-287-9822 Fax: 1-800-287-7483 \ 1-503-287-7483

Versa-Steel, Inc.

www.piletips.com

1618 NE 1st Avenue Portland, Oregon 97232-1136

Split Commerical Rings (Chill Rings) Data Sheet





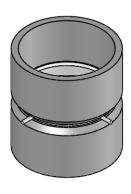
Product Description

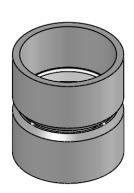
The Inside Diameter of a specific nominal pipe size will vary due to the difference in pipe wall thicknesses. The Versa Steel Split Commercial Ring is designed to compenstae for these varations. When inserted into the pipe, the ring can be closed at the split or have a gap, depending on the Inside Diameter of the pipe. These rings are also designed and manufactured with an opening at the split which permits the welder to compress the ring when it is inserted into the pipe. When released inside the pipe opening, the ring will spring back and make contact throughout the insde circumference of the pipe. The usual procedure followed when using Versa Steel Split Commercial Rings is to insert the ring into one end of the pipe, and then bring the other pipe over the opposite end of the ring, forcing both ends of both pipes against whatever root opening spacers are furnished on that particular ring.

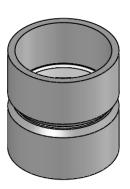
Type LGType LG Ring Spacers are removed in the welding process

Type S Type S Ring Spacers may be removed or melted into the weld

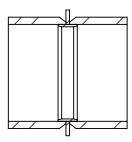
Type WType W Ring is furnished without spacers

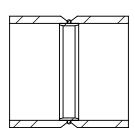


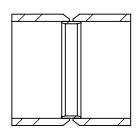




Versa Steel Split Commerical Ring and Pipe Cross-Section View







			DIMENSIONS ARE IN INCHES		NAME	DATE	
			TOLERANCES:	DRAWN	JML	12/21/2007	
			1/X ± 1/16" XX + 01	CHECKED			Description:
			.XXX ± .003	ENG APPR.			Split Commerical Rings
PROPRIETARY AND CONFIDENTIAL THE INFORMATION CONTAINED IN THIS DRAWING IS THE SOLE PROPERTY OF VERSA-STEEL, INC. ANY REPRODUCTION IN PART OR AS A WHOLE WITHOUT THE WRITTEN PERMISSION OF VERSA-STEEL, INC. IS PROHIBITED.			.XXXX ± .0005	MFG APPR.			Part Number:
				Q.A.			
			ASTM A 109	COMMENTS:			
	NEXT ASSY	USED ON	FINISH None				SIZE DWG. NO. REV. A Equipment Data Sheet A
	APPLICATION		DO NOT SCALE DRAWING				SCALE:1:5 WEIGHT: SHEET 2 OF 3

Split Commerical Rings

Type LG (long spacer)



Ring Dimensions:

1" through 4" ----- 3/32" Thick X 5/8" Width 5" and Larger ----- 1/8" Thick X 1" Width

Spacer Diameter:

1" through 1 1/2" ----- 1/8" Diameter 2" and Larger ----- 3/16" Diameter

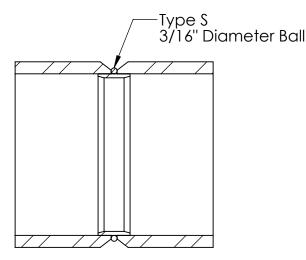
Number of Spacers per ring:

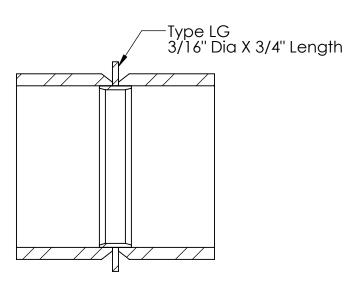
5" and smaller ----- 3 Spacers 5" through 12" ---- 4 Spacers 14" and larger ---- 5 Spacers

Type S (short spacer)









SCALE:1:2 WEIGHT:

NAME DATE DIMENSIONS ARE IN INCHES TOLERANCES: DRAWN JML 12/21/2007 1/X ± 1/16" .XX ± .01 .XXX ± .003 .XXXX ± .0005 CHECKED Description: ENG APPR. Split Commerical Rings MEG APPR PROPRIETARY AND CONFIDENTIAL Part Number: THE INFORMATION CONTAINED IN THIS Q.A. MATERIAL DRAWING IS THE SOLE PROPERTY OF ASTM A 109 COMMENTS: VERSA-STEEL, INC. ANY REPRODUCTION IN PART OR AS A WHOLE FINISH **NEXT ASSY USED ON** IZE DWG. NO. A Equipment Data Sheet WITHOUT THE WRITTEN PERMISSION OF None VERSA-STEEL, INC. IS PROHIBITED.

DO NOT SCALE DRAWING

APPLICATION